Smart Dog Button Tag



User's Guide



Back

About the device



Front



Knob battery Open plate



Medallion holder

2. Installing mobile app and pairing devices.

Scan the QR-code to download «Smart Dog Button Tag» application.

After successful installation of the device, open mobile application and follow the recommendations of the «Smart Dog Button Tag». When you see «smartphone flash» in phone interface, you must confirm a pairing. If you see a flash, it will indicate that the connection is successfully completed.



3. Connecting to Mi Smart Home

Find «Mi Smart Home» app in App Store or scan the QR code to download and installation the app.

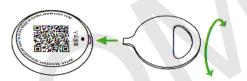
To find and buy more smart devices, visit and register on Xiaomi-mi.com, or buy via Mi smart Home app.





1. Installing a battery

Place the opening plate in special chute to open the battery cell



Place the battery positive pole «+» to battery cell panel, then close a cell panel so that the location of the black dots shown in it, coincided with the chute location. Pull a panel and you hear a click.



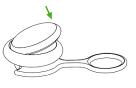


When «red, green, blue» indicators light up one after another, it will indicate the successful installation of the device.

Installing the device to holder

Easily push the device till it fully enters into the holder.

Note: White side of the device must be outside.



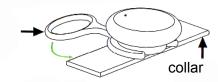


5 Mounting device on the animal collar

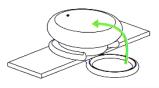
Main Specs

Warranty

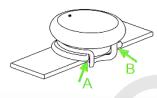
Fixing ring



Fix device on a collar and grasp its by fixing ring



After this, throw the basic device through fixing ring



Mounting the device on the collar of the animal complened successfully.

Note: Two ends of mounting ring must accommodate two special slots at position A and B

Weight: 9.3g

Battery type: CR2032 Battery volume: 220mAH

Data transfer mode: Bluetooth 4.0

Waterproof: Yes (snow and rain resistant)

Temperature range: -10C + 50C

Requirements: Android 4.3 +, Bluetooth 4.0; iOS 8.0

+, iPhone 4s/5/5c/5s/6/6 Plus.

*All technical information matches the real performance. Haidao company reserves the right to final interpretation.

Faults list

Name	List of faults
Smart Dog Button Tag	Cracks / breakage through construction and material unit
	Failure or malfunction of an indicator
	Connecting problems with the device and phone

OOO «Xian Haidao Technology» Xian city, Yanta district, Taibainan str, Ziweishang Cengxi, 3, 1 block Warranty service maintenance is carried out according to the law on «The rights of consumers» and «Law of product quality.»

In warranty service includes:

- 1. During 7 days of purchase, in a case of problems according to the «List of faults», Xiaomi service center determine the cause of the problem, then you can choose a free replacement product, return or repair.
- 2. During 7 days of purchase, in a case of problems according to the «List of faults», Xiaomi service center determine the cause of the problem, then you can choose a free replacement product, or repair of the goods.
- 3. During the 12 months of purchase, if there is a problem from the «fault list» Xiaomi service center defines the problem, then you have free repair.

Xiaomi-mi.com