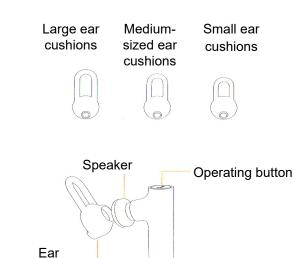
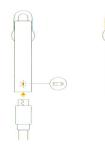
Mi Bluetooth Headset





cushion

Charging



On a low battery, the headset indicator may light s and a reminder appears in your phone.

Restoring the factory settings:

During charging, press and hold control button until red indicator lights

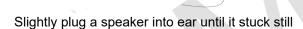
Long press



Usage

A medium-sized ear cushions used by most of people. It is recommended to start to use the headset with the ear cushions of medium size.





A microphone should be placed toward the mouth.

Main functions

One press Answer to call

On incoming call (blue indicator is flickering), press control button

Decline a call

On incoming call (blue indicator is flickering), long

press control button

Long press

)(7)



Paiting with a phone

Long press

Press and hold the control button to open a window on the status of your phone with a headset interface (flashing blue LED).

First pair your phone with a headset

opens a window on the status of a

phone connection to the headset. In the future, after a long press of a button on the headset once the blue

Indicator is flickering



indicator light flashes, indicating that a phone is connected to the headset.

Locate Bluetooth device «Mi headset» and click it to pair.

Main functions

Double press

Quick dial last call

Press control button twice

Double press

(~)

Q



During a call press control button twice

xiaomi-mi.com