Fold forward

90FUN XingChip Manual

Compatible with MiJia intelligent platform, the product supports MIUI system and can be controlled via MiJia APP

1. Download APP

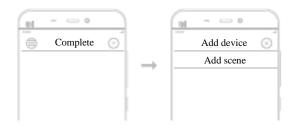
Download MiJia APP by searching "MiJia" in APP store or scanning the following QR code and install it





2. Add device

Open "My device" in MiJia APP and add the device by touching "+" on the upper right corner, and it will be connected by tapping twice during the connection. After that, you will find 90FUN Ultra Smart Running Shoes in "My Device" list





- 3. Put the 90FUN XingChip in the slot correctly
- a. Take out the right insole and the fillings in the chip slot;
- b. Put the 90FUN XingChip in the slot with "90FUN" towards toe, and gently press it until placed correctly



90FUN XingChip

Shoe sole

4. Start use

You can enjoy it after putting the right insole back

Side b

Fold backward Fold forward

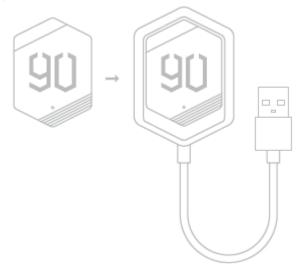
5. To buy more

To buy more smart products and top-class goods, please download MiJia APP and log in MiJia Mall, or scan the QR code at the bottom to browse the mall page



6. Charging

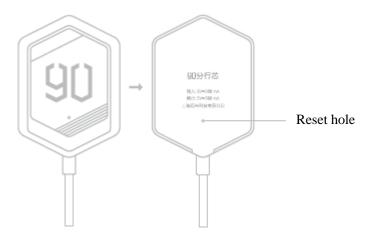
Please charge the XingChip when there is a pop-up indicating 90FUN XingChip having less than 10% of battery left; Place and zero in XingChip "90FUN" at "90FUN" of charger, and the green indicator of XingChip will be activated when the charger is powered on; the green indicator will be normally on when it is fully charged



7. Reset 90FUN XingChip

In case reset is required, place the XingChip in the charging stand properly and poke the bottom reset hole with a specially-purpose needle, and then the device resets and will restart after 3 seconds; meanwhile, the green indicator blinks fast; subsequently, the device enters into the normal state.

Note: the binding relationship with the account will retain after the reset, so please delete the device in the plug-in in case the unpacking is required



Basic parameters of 90FUN XingChip

Product name: 90FUN XingChip

Battery capacity: 350mAh

Model: RM201604

Battery type: Li-polymer

Weight: 13.7g Wireless connection: Bluetooth 4.1

BLE

CMIIT ID: 2017DP0309 Waterproof rating: IP67

Requirements for device: Support Android4.4 with Bluetooth 4.1 or iOS8.0 + devices

Side c Side d

Fold backward

Three Guarantees certificate for 90FUN XingChip

90FUN XingChip after-sales service commitment: Provide after-sales Three Guarantees service in strict accordance with *Law of the People's Republic of China on Protection of Consumers' Rights and Interests* and *Law of the PRC on Product Quality*, including:

In the validity term of Three Guarantees, you will be entitled to enjoy the rights of repair, replacement and sales return; in case of sales return, the invoice is required.

- 1. Within 7 days from the next day after you sign for receiving the product, if 90FUN XingChip has any fault listed in the 90FUN XingChip Product Performance Fault List and such fault has been confirmed by Runmi After-sale Service Center, you will enjoy the service of returning or exchanging the product for free as needed.
- 2. Within 8-15 days from the next day after you sign for receiving the product, if 90FUN XingChip has any fault listed in the 90FUN XingChip Product Performance Fault List and such fault has been confirmed by Runmi After-sale Service Center, you will enjoy the service of exchanging or repairing the product for free as needed.
- 3. Within 12 months since the next day after you sign for receiving the product, if 90FUN XingChip has any fault listed in the 90FUN XingChip Product Performance Fault List and such fault has been confirmed by Runmi After-sale Service Center, you will enjoy the service of repairing the product for free.

90FUN XingChip Product Performance Fault List

yor er, ringemp i roudet i errormance i adit zist									
Three Guarantees card may be sheared along the dotted line	Name	Performance fault							
	XingChip body	Function(s) listed in the Manual invalid Fail to synchronize the designated device normally Shell is damaged due to structure or material or other							
		factors							
	XingChip charging stand	Fail to charge XingChip normally							

Three Guarantees certificate for 90FUN Ultra Smart Running

Shoes

Three Guarantees policy

Validity period of Three Guarantees

Within 2 months since the next day of sales voucher

Content of Three Guarantees

1. Guarantee for returns

Where one of the following quality problems, including shoe sole broken, vamp broken or uppers broken, appears;

Unpaired or unmatched new shoes.

2. Guarantee for replacement

The shoes that are defective due to quality problem set out in "guarantee repair" after getting repaired twice;

Adhesive failure occurs in the glued gym shoes (uppers joint falls off for more than 2cm long and 0.5m deep) within the term of Three Guarantees; serious decoating in vamp; severe decolorization in lining.

3. Guarantee repair

The shoes that adhesive failure, loose thread or broken thread occurs within the validity period of Three Guarantees

Three Guarantees card may sheared along the dotted lin

Side e Side e

Fold forward Fold backward

Important notes

The cases are not in the scope of free-of-charge after-sales service

- 1. Those products repaired without authorization;
- 2. Those products that have been out of the free-of-charge after-sales service term;
- 3. Those get damaged due to force majeure;
- 4. Those products that have any performance fault not set out in 90FUN XingChip Product Performance Fault List;
- 5. The case that the performance fault set out in 90FUN XingChip Product Performance Fault List occurs in the 90FUN XingChip due to man-made reasons

Service hotline: 400-807-9090 and you can ask more details about after-sales (service time: 9:00-18:00, Monday to Friday)

You may also scan the QR code of 90FUN WeChat Official Account at the bottom to contact the official customer service staff.



Manufacturer: Shanghai Runmi Technology Co., Ltd.

Address: F5, Building 14, Caohejing Community, 518 Xinzhuan Road, Songjiang District, Shanghai

90FUN Ultra Smart Running Shoes Manual

Maintenance instruction

- 1. Please select full-fashioned shoes when buying;
- 2. Avoid from water logging, sunshine exposure, roasting, chemicals and sharp objects, as well as direct sunlight, so as not to cause aging, deformation after cleaning, fading and mesh fracture;
- 3. Prepare two pairs of shoes for alternative use;
- 4. Make sure the fixed shoes are for a fixed purpose, for instance, leisure shoes are not suitable for strenuous exercise; indoor shoes are not suitable for vigorous exercise outdoors:
- 5. Please do take the XingChip out when cleaning. Do not soak, scrub or wipe the shoes; please clear the dirt by a piece of clean soft cloth and water, or by banister brush and neutral detergent; afterwards, put them in a shady and ventilated place for airing, avoid being under the blazing sun for quite a long time.

Important notes

- 1. Shoes damaged due to improper use or maintenance (such as, worn in a rainy day, water soaking, contact with acid, alkali, oil and sharp objects) are not in the scope of "Three Guarantees":
- 2. "Three Guarantees" will be invalid in case there is no "Three Guarantees" voucher or other effective certificates:
- 3. "Three Guarantees" is invalid if the "Three Guarantees" expires.

Side c

Fold forward

Fold backward

Statement for Hazardous Substances of Electronic

Information Product

Name and content of hazardous substances in the product

Name of	Hazardous substances						
component	Pb	Hg	Cd	Cr(VI)	PBB	PBDE	
Metal parts	×	0	0	0	0	0	
Circuit module	0	0	0	0	0	0	
Cable and cable assembly	0	0	0	0	0	0	
Plastics and polymer components	0	0	0	0	0	0	
Battery	0	0	0	0	0	0	

- o: indicates that the content of this poisonous or hazardous substance in this component is below the limit requirement prescribed in GB/T 26572 in all homogeneous materials.
- \times : indicates that the content of this poisonous or hazardous substance in this component at least is beyond the limit requirement prescribed in GB/T 26572 in all homogeneous materials.



90FUN Ultra Smart Running Shoes Manual and Three Guarantees CertificateFirst Edition, 2017



Side b Side a